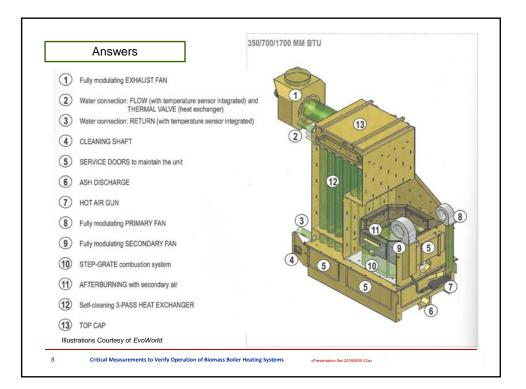
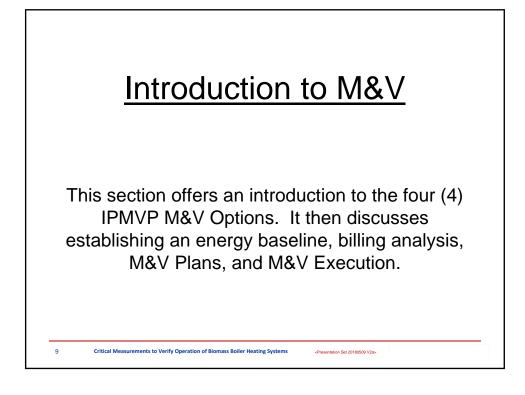
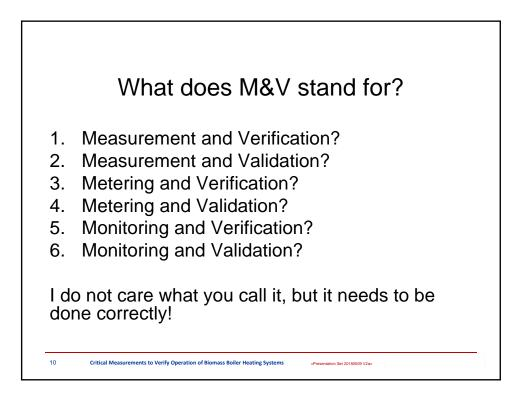


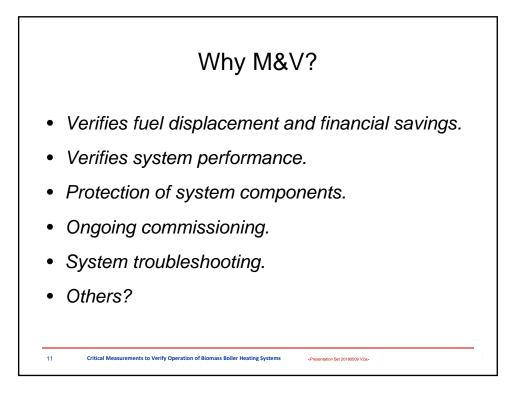
(Pyramid EE the New Yor "NYSERDA" of NYSERDA service, proc recommenda York make n for particular the usefulnes information c and the State apparatus, p rights and wi occurring in	vere prepared by Pyramid Energy Engineering Services, PLLC) in the course of performing work contracted for and sponsored by State Energy Research and Development Authority (hereafter The opinions expressed in this report do not necessarily reflect those or the State of New York, and reference to any specific product, ss, or method does not constitute an implied or expressed ion or endorsement of it. Further, NYSERDA and the State of New warranties or representations, expressed or implied, as to the fitness purpose or merchantability of any product, apparatus, or service, or s, completeness, or accuracy of any processes, methods, or other ntained, described, disclosed, or referred to in this report. NYSERDA of New York make no representation that the use of any product, pcess, method, or other information will not infringe privately owned assume no liability for any loss, injury, or damage resulting from, or opnection with, the use of information contained, described, disclosed, n this report.
Objectivity	nd Related Affiliations
customers.	provides objective, independent and third party assistance to /e have no equipment, manufacturer, or service affiliations that will artiality and ability to provide objective and independent services.

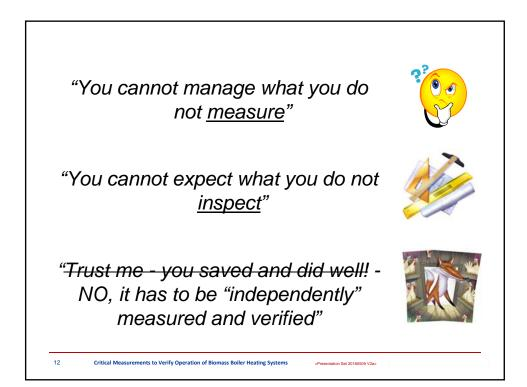


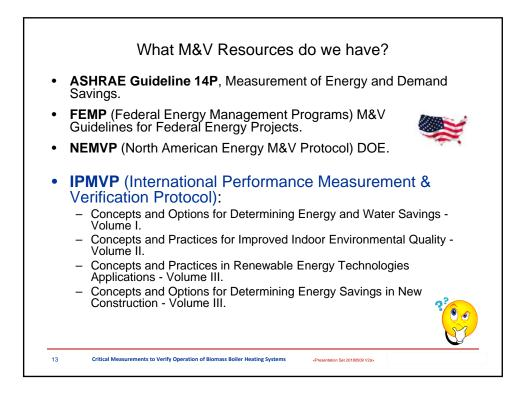


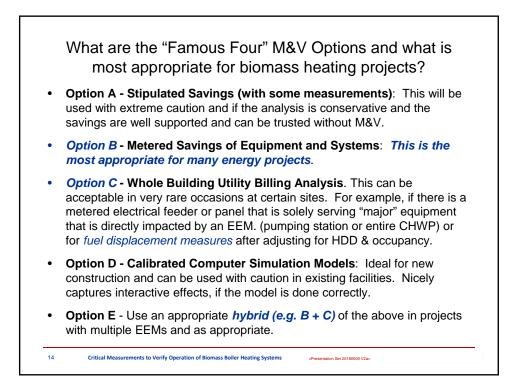












The previous resources included a lot of M&V material, However, you may <u>focus</u> on NYSERDA's <u>M&V Plan Template</u>. It explains how to plan and implement successful M&V to verify the development of well-designed, well-operated, and well-maintained HELE biomass

Suggested an M&V Plan Outline

<Presentation Set 20180509 V2a

«Presentation Set 20180509 V2a» © (2018) Pyramid EES. All rights reserved

An M&V Plan may include, but is not limited to:

Critical Measurements to Verify Operation of Biomass Boiler Heating Systems

1. Project Description.

heating systems.

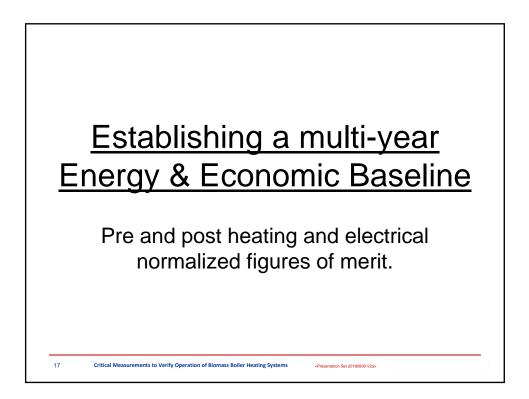
15

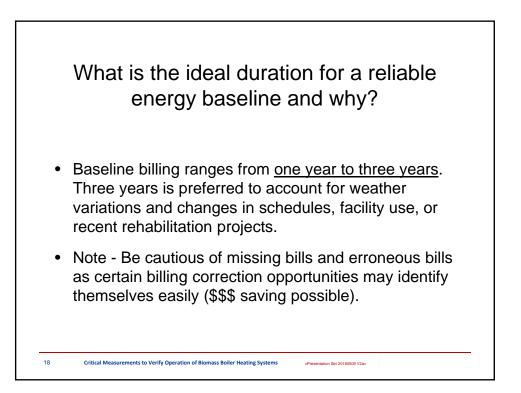
- 2. Selected M&V Options, and why, per EEM.
- 3. M&V Activities.
- 4. List of data points.
- 5. Savings Equations, Calculations, Regressions.
- 6. Tables.

16

- 7. Engineering units must be clear.
- 8. Schedule & Duration.
- 9. QC & Corrective Actions.
- 10. Ensure it is clear and straightforward with no ambiguity.
- 11. Define Roles and Responsibilities, etc.

Critical Measurements to Verify Operation of Biomass Boiler Heating Systems





Obtain energy usage information

Obtain hardcopies of some energy bills.

Critical Measurements to Verify Operation of Biomass Boiler Heating Systems

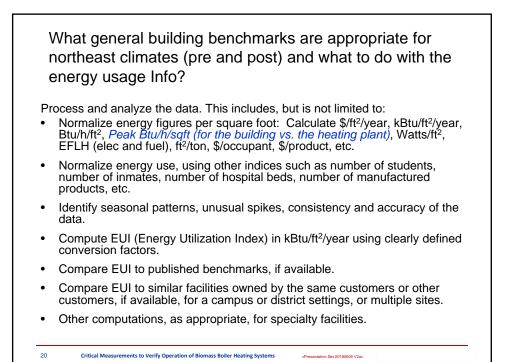
- Electronic billing records.
- Hourly interval meter data.
- Water and Sewer Bills.
- EMCS Points Lists.
- EMCS Trend Logged Data.
- Chiller/Boiler Logs.
- Process Logs.
- Utility Tariffs.

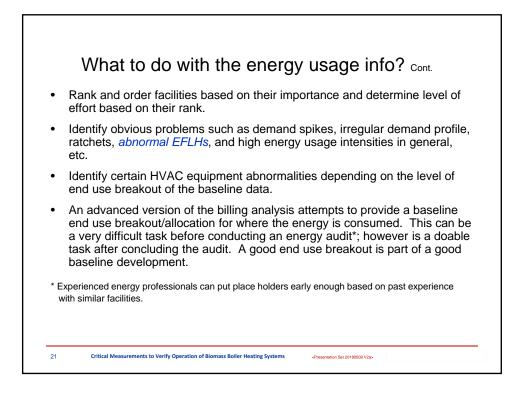
19

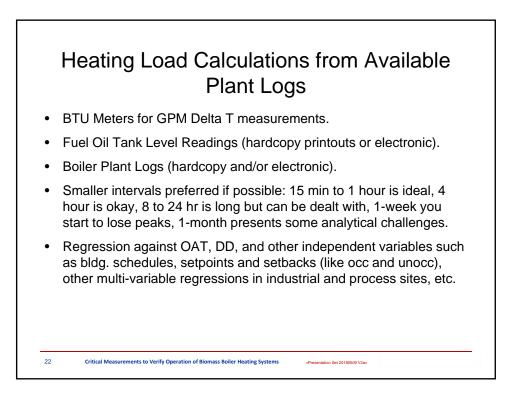
• Request deploying energy loggers on major energy consuming equipment that has no available baseline data or logs.

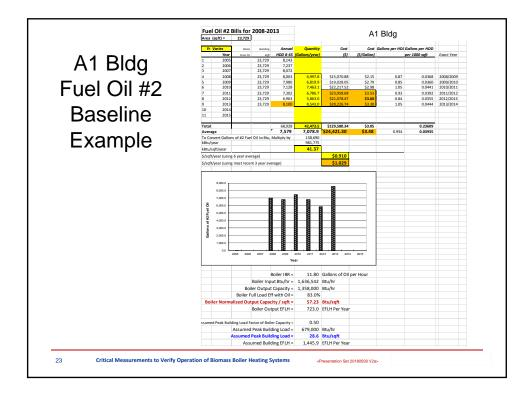
sentation Set 20180509 V2a

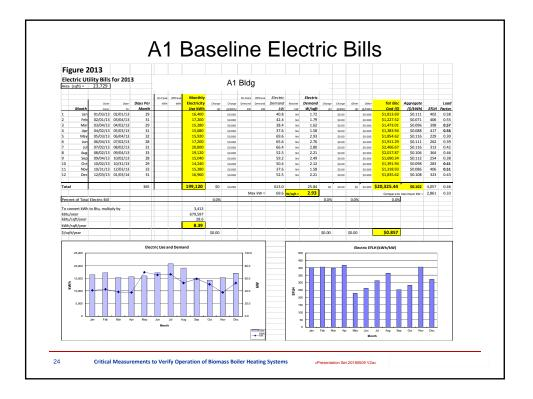
• Fuel tank level readings, especially with biomass projects.

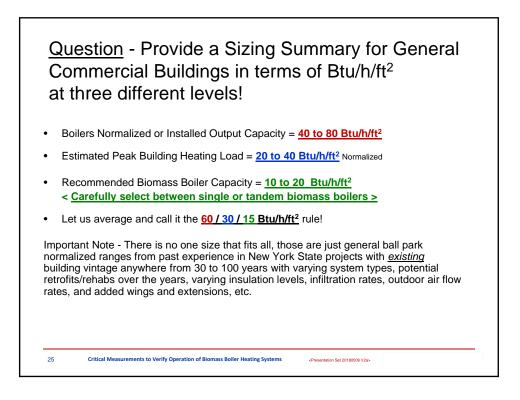


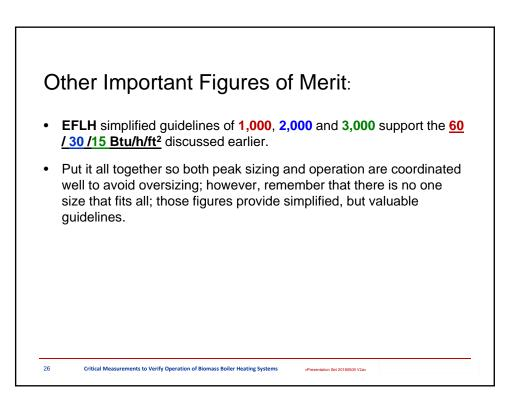


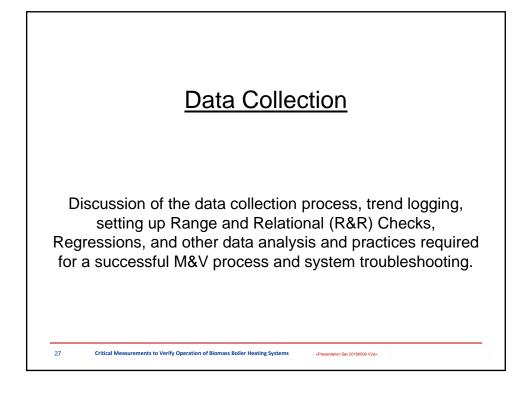


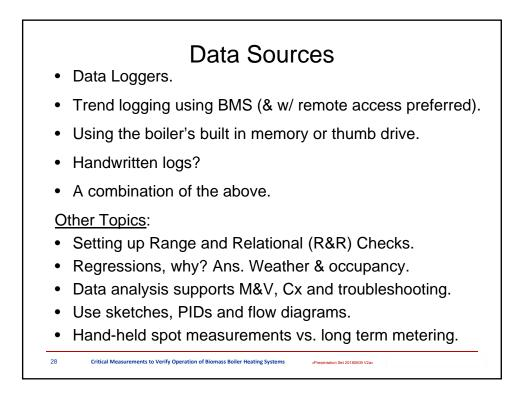


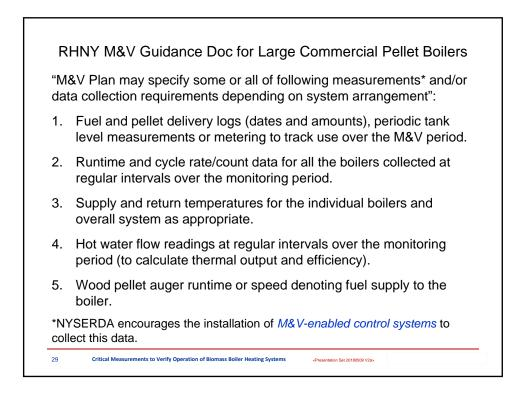


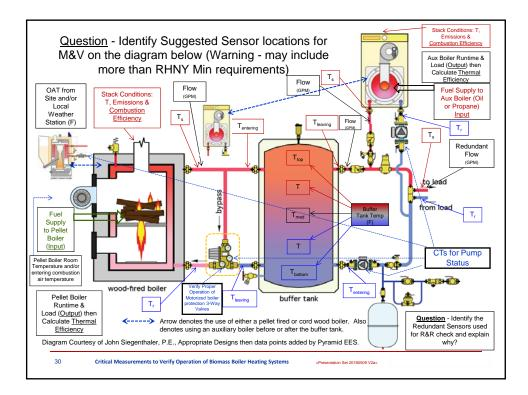


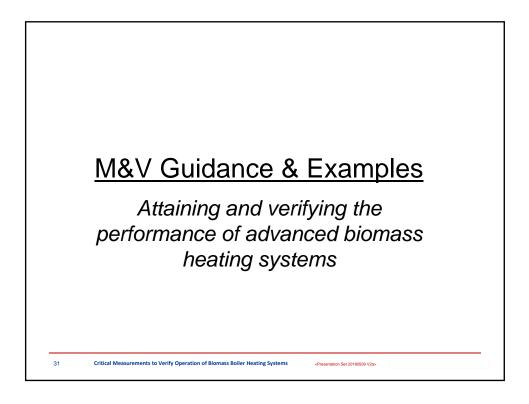


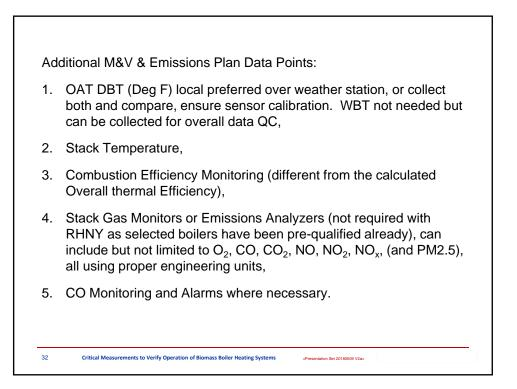












M&V Data QC & Cx

• Verify sensor location.

33

- Sensor installed/inserted properly.
- Sensor calibration & data quality.

Critical Measurements to Verify Operation of Biomass Boiler Heating Systems

- Sensor communication and download capabilities.
- Sensor and logger protection (power outage, water).
- Data archival, retrieval, backup, and remote access.
- EMCS or SCADA Programing for both system controls and data acquisition and verify integration.
- Automatic and manual Range and Relational (R&R) Checks for optimal data QC.
- Speedy intervention when data issues are identified.

sentation Set 20180509 V2a

