# Green Jobs-Green New York 2023 Annual Report

Final Report | October 2023



# **NYSERDA's Promise to New Yorkers:**

NYSERDA provides resources, expertise, and objective information so New Yorkers can make confident, informed energy decisions.

# **Our Vision:**

New York is a global climate leader building a healthier future with thriving communities; homes and businesses powered by clean energy; and economic opportunities accessible to all New Yorkers.

# **Our Mission:**

Advance clean energy innovation and investments to combat climate change, improving the health, resiliency, and prosperity of New Yorkers and delivering benefits equitably to all.

# **Green Jobs - Green New York 2023 Annual Report**

Final Report

Prepared by:

New York State Energy Research and Development Authority

Albany, NY

# **Table of Contents**

List	of Fig	ures	iii
List	of Tal	bles	iv
1	Intro	luction	1
1.1	1 A	Advisory Council	3
1.2	2 F	unding	5
1.3	3 0	Overall Progress and Outcomes	9
1.4	4 I1	mprovements to Program Offerings	11
1.5	5 A	acknowledgement of COVID-19 Impact	12
2	Audit	s and Implementation	13
2.1	1 R	tesidential Sector	13
	2.1.1	Target Audience	13
	2.1.2	Implementation Approach	13
	2.1.3	Energy Assessment Fees	14
	2.1.4	Residential Energy Audits	15
	2.1.5	Implementation and Support Contracts	15
2.2	2 N	Multifamily Sector	16
	2.2.6	Target Audience	16
	2.2.7	Coordination with Other Program Administrators	16
2.3	3 S	mall Commercial and Not-for-Profit Sector	17
	2.3.1	Target Audience	17
	2.3.2	Implementation Approach	17
	2.3.3	Implementation and Support Contracts	18
3	Finan	cing	19
3.1	1 R	Levolving Loan Fund	19
3.2	2 R	esidential Financing	20
	3.2.1	Loan Eligibility Requirements	21
	3.2.	1.1 Energy Efficiency	21
	3.2.	1.2 Solar PV and Other Net Metered Technologies	22
	3.2.	1.3 Wood Heating Systems	22
	3.2.	1.4 Heat Pumps	23
	3.2.2	Residential Loan Fund Performance	23
	3.2.3	Bond Financing	26
	3 2 4	Residential Loan Fund Subsidization	27

	3.2.	5 Residential Loan Fund Advance Payment Program	. 28
	3.3	Multifamily Building Financing	. 28
	3.4	Small Commercial and Not-for-Profit Financing	. 29
	3.4.	1 Participation Loans	. 29
	3.4.	2 On-Bill Recovery Loans	. 30
	3.5	Distribution of Loans Issued	. 30
	3.6	Expenditures for Financing Implementation and Administration	.31
4	Wo	rkforce Training and Development	.32
5		mmunity Engagement	
6		aluation	
	6.1	Evaluation Activities	
	6.2	Evaluation Contracts	.36
		were no external contracts related to the evaluation of the GJGNY program during the reporting period. Fore, Table 13 is intentionally blank.	
E	ndnote	es	1
L	_ist	of Figures	
F	igure 1	. Financing Applications Received and Approved per Year (Program to Date)	.24
	•	. Smart Energy Loans and OBR Loans Issued by Financing Type (Program to Date)	
	•	. GJGNY Loans Issued by Tier (Program to Date)	
F	igure 4	. Distribution of GJGNY Loans	.30

# **List of Tables**

Table 1. GJGNY Advisory Council Members	4
Table 2. GJGNY Budget Summary—From Inception through June 30, 2023	
Table 3. GJGNY Expenditures as of June 30, 2023(Multiple Funding Sources)	9
Table 4. Summary of Performance Metrics—July 1, 2022 through June 30, 2023	10
Table 5. Residential Assessment Fee as of June 2023	15
Table 6. Implementation and Support Contracts—Residential	16
Table 7. Revolving Loan Fund Status by Sector as of June 30, 2023	19
Table 8. GJGNY Residential Loan Underwriting Standards as of June 30, 2023	25
Table 9. GJGNY Residential Loan Fund Interest Rates	27
Table 10. Expenditures for Financing Implementation and Administration	31
Table 11. On-the-Job Training Program Participants by Technology Type and Region	33
Table 13. Evaluation Contracts	36

# 1 Introduction

On October 9, 2009, the Green Jobs - Green New York Act of 2009 (GJGNY Act) was signed into law. Pursuant to Title 9-A of New York State Public Authorities Law Section 1890, the Green Jobs - Green New York Program directs the New York State Energy and Research Development Authority (NYSERDA) to accomplish the following:

- Establish a revolving loan fund to finance the cost of approved qualified energy efficiency services for residential, multifamily, and nonresidential structures.
- Pursue the feasibility of innovative financing mechanisms.
- Issue one or more competitive opportunities to solicit applications from partnerships
  or consortia composed of constituency-based organizations (CBO) that can connect
  community members to Green Jobs Green New York (GJGNY). Give preference to
  applicants that include significant participation by minority- and women-owned business
  enterprises and/or to applications intended to serve economically distressed communities.
- Target communities in areas where energy costs are particularly high in relation to median household income, as determined by NYSERDA, or those designated as a nonattainment area for one or more pollutants pursuant to Section 107 of the federal Clean Air Act.
- Establish standards for energy assessments based on building type and other relevant considerations.
- Establish a schedule of fees for energy assessments, including a sliding scale by which assessment fees will be waived for residential applicants based on median county income.
- Enter into contracts to provide employment and training services to support GJGNY.
- Establish an advisory council.
- Provide annual reports to the New York State Governor and New York Senate and Assembly.

Increasing access to and adoption of building efficiency and electrification upgrades across sectors will reduce energy costs, create local jobs, reduce greenhouse gas emissions, improve indoor air quality, and help achieve New York State's nation-leading greenhouse gas emission reduction targets set forth in the Climate Leadership and Community Protection Act (Climate Act) of 2019. Prioritizing the achievement of these objectives and delivering the associated benefits to disadvantaged communities and energy burdened households is imperative.

The Power NY Act of 2011 established an On-Bill Recovery Financing Program (OBR) for GJGNY project financing and increased the maximum loan limits for residential and small business/not-for-profit GJGNY loans, subject to certain project payback criteria. NYSERDA worked with the utilities and Department of Public Service staff to implement OBR Loans for residential consumers commencing

January 30, 2012—four months earlier than required by the law. In April 2012, an amendment to the GJGNY law—Public Authorities Law § 1896(5)—made additional changes to improve the OBR financing mechanism.

An additional amendment to the GJGNY Act of 2009 was signed into law on October 22, 2013, which extended the availability of financing to net-metered technologies, enabling residential solar electric installations through GJGNY loans.

The 2015–2016 enacted New York State budget (A.3008-B/S.2008-B, Part SS), Chapter 58 of the laws of 2015, included requirements for NYSERDA related to GJGNY as follows:

- Provide a report to the executive, Temporary President of the Senate, Speaker of the Assembly, Chair
  of the Senate Committee on Energy and Telecommunications, and Chair of the Assembly Committee
  on Energy regarding the financial status of the GJGNY program.
- Continue to offer financing through the GJGNY program for qualified energy efficiency services to all applicants who were eligible on January 1, 2015 through March 31, 2016.
- Develop standards and/or criteria that will encourage and increase participation of, and issuance of, loans to low- to moderate-income (LMI) households statewide for qualified energy efficiency services under the GJGNY program.
- Convene a working group to assist in developing these standards and/or criteria that includes individual representatives of CBOs.
- Consult with and solicit information and recommendations from the working group as to how
  to increase participation and issuance of loans to LMI households seeking qualified energy
  efficiency services.
- Report the results of consultations with and solicitations of the working group to the New York State Governor, Senate Majority Leader, and Speaker of the Assembly within six months of the March 31, 2015 effective date of the legislation.

In December 2017, the GJGNY Act was amended to include the purchase and installation of geothermal systems as qualified energy efficiency services.

In July 2019, the Climate Leadership and Community Protection Act (Climate Act) was signed into law. The Climate Act establishes nation-leading climate action targets for New York State which include reducing emissions economy-wide at least 85% below 1990 levels by 2050. NYSERDA continues to adapt GJGNY programs to better align with and deliver the environmental and equity outcomes set forth in the Climate Act.

In January 2022, as part of the 2022 State of the State, Governor Kathy Hochul announced a plan to achieve 2 million climate-friendly homes by 2030—1 million electrified homes and up to 1 million electrification-ready homes—and ensure more than 800,000 low- to moderate-income households can secure clean energy

upgrades. The announcement directed NYSERDA, Homes and Community Renewal (HCR), Department of Public Service (DPS), and Department of State (DOS) to deliver an executable plan to achieve this goal with a funding proposal and strategies to leverage private capital.

In furtherance of New York State's building decarbonization agenda, this year NYSERDA updated its residential assessment, LMI incentive, and financing programs to phase out certain fossil fuel heating equipment and phase in electrification of heating and hot water in the case of certain use cases where electrification upgrades are demonstrated to preserve or even improve energy affordability for the customer.

This thirteenth Annual Report submitted for GJGNY was prepared pursuant to Section 1899 of the GJGNY Act and provides an update on the progress and achievements of the GJGNY initiative from July 1, 2022, through June 30, 2023.

# 1.1 Advisory Council

The Advisory Council generally meets, at minimum, once per year but will hold additional meetings as needed to discuss significant program changes or in response to Advisory Council requests. Advisory Council meetings are open to the public and documentation of the meetings are posted on NYSERDA's website. NYSERDA also publishes GJGNY-related data sets including NYSERDA's low- to moderate-income projects and the Residential Loan Portfolio on Open NY on a periodic basis. <sup>2</sup>

The Advisory Council consists of nine ex-officio members and 20 appointed members who represent constituency-based community groups; consumer advocates on utility and housing issues; community-based workforce development groups; unions, including building trades and property services; home performance contractors; large-scale construction contractors; and investment market experts. Members of the Advisory Council are listed in Table 1. In the coming year, NYSERDA may pursue changes and additions to the Advisory Council to include expertise and knowledge to expand the stakeholder involvement and effectiveness of GJGNY programs.

**Table 1. GJGNY Advisory Council Members** 

Name	Organization			
Doreen Harris	President and CEO, NYSERDA (Chair)			
Hope Knight	President and CEO, Empire State Development			
Daniel W. Tietz	Commissioner, New York State Office of Temporary and Disability Assistance			
Thomas Falcone	Chief Executive Officer, Long Island Power Authority			
Basil Seggos	Commissioner, New York State Department of Environmental Conservation			
Robert J. Rodriguez	Secretary of State			
Justin E. Driscoll	Interim President and CEO, New York Power Authority			
Roberta Reardon	Commissioner, Department of Labor			
RuthAnne Visnauskas	Commissioner and CEO, New York State Homes and Community Renewal			
James Barry	Service Employees International Union 32BJ			
Charles Bell	Consumers Union			
Les Bluestone	Blue Sea Development Company, LLC			
Tria Case	City University of New York			
Sammy Chu	Edgewise Energy			
Stephan Edel	NY Renews			
Kate Fish Adirondack North Country Association (retired)				
Clarke Gocker People United for Sustainable Housing—Buffalo				
Ross Gould Business Network for Offshore Wind				
Dave Hepinstall	Association for Energy Affordability			
Alan Hipps	Housing Assistance Program of Essex County (retired)			
David Johnson	Laborers International Union of North America			
Jennifer Keida	Standard Insulation Co. Inc.			
Jason Kuflik	Green Street Power Partners			
Conrad Metcalfe	Building Performance Contractors Assoc. (formerly; now retired)			
Jackson Morris	Natural Resource Defense Council			
Ellen Redmond	International Brotherhood of Electrical Workers (retired)			
Hal Smith	Home Energy Performance by Halco			
Lisa Tyson	Long Island Progressive Coalition			
Michael Weisberg	Hudson Valley Bank			

In addition to meeting with and seeking guidance from the Advisory Council, NYSERDA works with utility representatives, Department of Public Service staff, and program implementation contractors to support the implementation of financing and other programs. NYSERDA meets regularly with stakeholders in the residential energy efficiency sector through its Residential Market Advisory Group and by engaging contractors, trade organizations, industry partners, consumer advocates, and outreach organizations to refine program offerings and inform the development of new initiatives.<sup>3</sup>

# 1.2 Funding

The GJGNY Act allocated \$112 million in funding from New York State's share of the Regional Greenhouse Gas Initiative (RGGI) to support GJGNY. In consultation with the GJGNY Advisory Council, NYSERDA sub-allocated the funding across the various program components prescribed by the GJGNY Act. Over time, NYSERDA further allocated interest earnings and additional RGGI funds. In addition to the RGGI funds, NYSERDA received a United States Department of Energy (DOE) Better Buildings grant in the amount of \$40 million, of which \$18.6 million was used to support GJGNY financing or outreach. NYSERDA supplemented the initial GJGNY program funding with \$107,025,275 in additional RGGI funds and \$1,779,747 in interest earnings to date to ensure continuity in program services where needed.

Table 2 provides a summary of the GJGNY budget, including interest earnings and subsequent additions of RGGI funds, as of June 30, 2023. To enable continued implementation of GJGNY activities, NYSERDA included elements of GJGNY in the planning and implementation of the Clean Energy Fund (CEF).<sup>4</sup> NYSERDA worked with stakeholders to incorporate lessons learned from GJGNY into the CEF and continue to deliver benefits from GJGNY initiatives, particularly for LMI households. During this reporting cycle, the CEF supported LMI programs, energy audits, community-based outreach, and workforce development initiatives.

Table 2. GJGNY Budget Summary—From Inception through June 30, 2023

Program Area	Budget	Expended	Committed	Balance
Workforce Development	\$7,339,532	\$7,319,351	\$20,181	\$0
Outreach and Marketing	\$15,843,351	\$15,843,351	\$0	\$0
Energy Audits and Implementation				
One-to-Four-Family Residential Buildings	\$26,946,225	\$26,946,225	\$0	\$0
Multifamily Buildings	\$4,697,574	\$4,697,574	\$0	\$0
Small Commercial and Not-for-Profit	\$8,431,856	\$8,189,766	\$242,090	\$0
Energy Audits and Implementation Total	\$40,075,655	\$39,833,565	\$242,090	\$0
Revolving Loan Fund				
One-to-Four-Family Residential	\$200,745,179	\$167,570,227	\$2,752,958	\$30,421,994
Multifamily	\$557,738	\$148,439	\$0	\$1,226,974
Small Commercial and Not-for-Profit	\$1,977,386	\$1,145,461	\$14,250	Ψ1,220,374
Revolving Loan Fund Total	\$203,280,303	\$168,864,127	\$2,767,208	\$31,648,968
Companion Loans	\$4,000,000	\$1,368,821	\$0	\$2,631,179
Loan Loss Reserve Initiative	\$10,000,000	\$128,289	\$9,871,711	\$0
Pre-Development Financing	\$4,050,000	\$1,179,836	\$595,316	\$2,274848
Program Evaluation	\$5,600,000	\$3,932,120	\$4	\$1,667,876
Program Administration	\$19,532,730	\$16,795,781	\$25,483	\$2,711,466
NYS Cost Recovery Fee	\$3,020,985	\$2,922,922	\$0	\$98,063
TOTAL	\$312,742,556	\$258,188,163	\$13,521,993	\$41,032,400

<sup>&</sup>lt;sup>a</sup> The table includes certain loans which were issued and subsequently pledged to bonds. The proceeds from bonds are used to finance the pledged loans.

Expended: Contractor Invoices and loans processed for payment by NYSERDA. Expended amount is net of loan repayments made through reporting period for program area sectors One- to Four-Family, Multifamily, and Small Commercial and Not-for-Profit, and includes bond proceeds, less bond issuance cost.

Committed: Funding for contracts, purchase orders, incentive award and loans that are encumbered, awarded and under negotiation.

By far the greatest demand for GJGNY funding has been from the residential revolving loan fund, which issued loans totaling its original allocation in less than three years. The residential revolving loan fund is now maintained primarily through proceeds from the sale of bonds, and to some extent more recently through loan participation sales:

- August 2013: Residential Energy Efficiency Financing Revenue Bonds sold as Qualified Energy Conservation Bonds (QECB), \$24.3 million.
- September 2015: Residential Energy Efficiency Financing Revenue
   Bonds to Environmental Facilities Corporation (EFC), in connection with AAA-rated
   State Revolving Fund bonds issued by EFC, \$46.23 million.



- October 2015: Residential Solar Loan Revenue Bonds issued to M&T Bank, \$48.5 million.
- September 2016: Residential Energy Efficiency Financing Revenue Bonds to EFC, in connection with AAA-rated SRF bonds issued by EFC, \$23.2 million.
- March 2018: Residential Solar Financing Green Revenue Bonds, \$18.5 million.
- March 2019: Residential Solar and Energy Efficiency Financing Green Revenue Bonds, \$15.5 million.
- October 2020: Residential Solar and Energy Efficiency Financing Green Revenue Bonds, \$16.69 million.
- June 2021 to February 2022: participation sale of GJGNY loans, \$42.2 million.
- August 2022: Residential Clean Energy and Energy Efficiency Financing Green Revenue Bonds, \$25.60 million.

Section 3 provides more details regarding the bonds issued and the participation sales during the reporting period.

Even though NYSERDA has had success using bonds to support the residential revolving loan fund, because of the difference between the interest rate offered on GJGNY loans and the interest rate paid on bonds and the requirements to pledge excess revenues to cover expected loan losses, the program requires additional RGGI fund allocations to supply loans not funded through bond proceeds or other means, which are recovered through excess pledged loan repayments collected after the bonds mature. NYSERDA has historically made changes to program loan interest rates in an effort to manage the annual amount of RGGI funds required and available to support the program. Section 3 further details interest rate change and its impact.

To enable continued implementation of GJGNY activities, NYSERDA included elements of GJGNY in the programs and services supported by the Clean Energy Fund (CEF).<sup>5</sup> Also, through a Memorandum of Understanding with the Long Island Power Authority (LIPA), certain aspects of GJGNY are delivered by Public Service Enterprise Group (PSEG) Long Island, LIPA's system operator. Table 3 outlines expenditures for individual components of GJGNY from all funding sources.

Table 3. GJGNY Expenditures as of June 30, 2023(Multiple Funding Sources)

Program Area	Expended July 1, 2022-June 30, 2023	Expended Cumulative to Date
Workforce Development	\$3,754,206	\$31,710,332
Outreach and Marketing	\$62,986	\$21,590,056
One- to Four-Family Residential Buildings Audits	\$850,960	\$42,733,019
Multifamily Buildings Audits	\$0	\$4,697,574
Small Commercial and Not-for-Profit Audits	\$37,064	\$8,189,766
Combined Financing	\$9,203,672	\$168,864,127
Companion Loans	\$1,368,821	\$1,368,821
Loan Loss Reserve Initiative	\$42,055	\$128,289
Pre-Development Financing	\$513,328	\$1,179,836
Program Evaluation	\$56,615	\$3,932,120
Program Administration	\$1,089,121	\$16,795,781
NYS Cost Recovery Fee	\$124,034	\$2,922,922
TOTAL	\$17,102,862	\$304,112,643

NOTE: Discrepancies between Table 1-2 GJGNY Budget Summary and Table 1-3 GJGNY Expenditures occur because the expenditures in Table 1-3 account for multiple funding sources—GJGNY, CEF, and RGGI.

# 1.3 Overall Progress and Outcomes

Table 4 provides a summary of program performance metrics. Although this table reports primarily on the assessments and projects completed, it is important to note there are many other indicators of program success not captured. Some of these additional indicators include the growth of participation in the programs active in underserved communities, the creation of quality jobs within those same communities, improved participation of LMI households in energy efficiency projects, and improved access to financing for households typically unable to qualify for financing. Other indicators of program success are seen in new, upskilled, and higher-waged employment opportunities resulting from the GJGNY program. Some of these program characteristics are reported in other sections of this report. A continued priority is the refinement of the residential loan fund to overcome barriers limiting participation by households who would have otherwise undertaken an energy efficiency or renewable energy project.

Table 4. Summary of Performance Metrics—July 1, 2022 through June 30, 2023

Metric	One- to Four- Family Residential Buildings	Small Commercial and Not-for-Profit Energy Efficiency
Assessment Applications Received (number) 1	2,024	88
Assessments Completed (number) <sup>2</sup>	7,375	149
Projects completed (units) <sup>3</sup>	1,627	
Loan applicants (number)	4,943	4
On-Bill Recovery Loans Issued (number)	374	0
Smart Energy Loans Issued (number)	2,065	0
Participation Loans Issued (number)		1
Bridge Loans Issued (number)	122	
Total Value of Loans	\$38,227,917	\$27,768
Participation Loans		\$27,768
Average Loan Amount	\$14,927	\$27,768
Average Project Cost (Estimate) of Projects Receiving Loans <sup>5</sup>	\$28,936.05	\$55,536
1st Year Net kWh Savings from Projects Receiving Loans 4,6	7,594,673	204
1st Year Net MMBtu Savings from Projects Receiving Loans 4, 6	349,664	18.7
Number of loan defaults <sup>7</sup>	18	6
Number of OBR loan recipients who are in arrears on their utility accounts for electric and/or gas service.	658	11
Number of OBR loan recipients who are in arrears in their OBR loan payment.	2197	17
Number of OBR loan recipients whose utility service has been terminated for non-payment.	39	0
Number of OBR loan recipients whose utility service have been reconnected.	36	0

The column One- to Four-Family Residential Buildings and row Assessment Applications Received reflects the Assisted Home Performance with ENERGY STAR program only, NYSERDA's moderate-income efficiency program. Does not include the EmPower Program or the Residential Energy Audit Program, which do not have an audit application component. It also does not include PSEG-Long Island.

Note: projects that receive GJGNY audits and/or financing may have also received incentives through Energy Efficiency Portfolio Standard (EEPS), Regional Green House Gas Initiative (RGGI), Clean Energy Fund (CEF), utility programs and/or other organizations such that projects' energy savings may not all be attributable solely to GJGNY.

The column One- to Four-Family Residential Buildings and row Assessments Completed reflects Assisted Home Performance with ENERGY STAR, the Residential Energy Audit Program, and PSEG-Long Island.

Reflects only Assisted Home Performance with ENERGY STAR and PSEG-Long Island completed projects.

Energy and bill savings represents installed to date saving for the One- to Four-Family sector and the Multifamily sector, and an estimated 44% project installation rate, based on historical performance for the Small Commercial and Not-for-Profit sector.

In cases where the total project cost is not known, the loan amount is used as a proxy.

The savings from projects with loans are included in the savings from projects receiving audits.

A loan default is defined as a loan that has been charged-off due to exceeding 120 days of delinquency, or in cases where the obligor has filed for bankruptcy, died, or reached a settlement due to hardship.

As of 2018, the Multifamily GJGNY audits pipeline is complete. All GJGNY funds have been committed and spent. Technical assistance for multifamily buildings is available under the CEF.

## 1.4 Improvements to Program Offerings

NYSERDA is committed to the principle of continuous improvement, particularly focused on the customer's experience and reducing administrative burden on companies and organizations serving the customer. Beginning in 2014, NYSERDA worked with stakeholders on a targeted effort to improve both customer and contractor experience with residential programs and GJGNY financing, resulting in process improvements and faster loan and project approvals. Process improvements continue to be a priority for NYSERDA, with additional improvements under development.

With respect to loan transfers upon sale of an improved property, the current GJGNY statue requires property owners with OBR loans to provide written notice to a prospective buyer of the property regarding the OBR loan. In addition, the statute requires NYSERDA to record a declaration of the OBR loan in the municipal recording office and to record the loan's satisfaction when paid off. The declaration does not place a lien on the property. It is intended to notify a prospective buyer of the property that an OBR loan is associated with the building's utility meter and the outstanding balance of the loan will transfer to the new property owner unless satisfied prior to the sale or transfer of the property. To accomplish this, NYSERDA pays fees to a title company to perform a title search to verify the property owner and to record the declaration and its satisfaction in the municipal recording office, including municipal fees. Unfortunately, the loan transfer process is not working effectively. Based on the number of loans that have transferred to successor utility customers compared to OBR loans paid off early (assumed to have occurred through property sale/transfer), it appears that transfer of the loan is only utilized about 20% of the time. The current recording process led to some confusion for mortgagees, title companies, and attorneys that sometimes disrupts the property transfer process. In some cases, property transfers have occurred without written notice by the seller or purchaser notification through the title search process.

The additional fees associated with issuing an OBR loan, including the required declarations and associated title search, are also costly (ranging from \$135 to \$1,695 per loan, depending on county) and are paid from GJGNY program funds. The GJGNY residential OBR loans currently offer consumers the same interest rate as the GJGNY residential Smart Energy Loan, despite the payment of these additional costs.

In the 2019-2020 and 2021-2022 Legislative sessions, NYSERDA advanced a proposal to amend the requirements for transferability and recording of OBR loans (NYS Senate bill #6612 of 2021-22). The proposed change would allow the loan to either be voluntarily assumed by a subsequent purchaser of a property through a written agreement or for the loan to be satisfied by the existing owner through ongoing payments directly to the loan servicer (not through the utility bill), therefore, eliminating the need for recording a declaration. This amendment to the statue was intended to eliminate the confusion and other issues that have arisen with property transfers. The bill was passed in the NYS Senate in 2019, 2020, 2021 and 2022 but has not been passed in the NYS Assembly.

# 1.5 Acknowledgement of COVID-19 Impact

While NYSERDA program activity has resumed, contractors, service providers, and other market partners continue to face challenges to maintain full-staffing capacity. Supply chain disruptions and inflationary effects continue to drive up project costs and lengthen project cycle times or postpone new development. NYSERDA is continuously assessing market conditions to inform potential adjustments to better meet market needs while ensuring optimal and efficient use of public funds.

# 2 Audits and Implementation

For residential customers, free and reduced cost residential energy audits were provided by contractors participating in the Home Performance with ENERGY STAR® and the Assisted Home Performance with ENERGY STAR program through December 31, 2019.6 Starting January 1, 2020, residential audits became free for all one- to four-family residential customers. If a customer is deemed to be income-eligible, that customer is offered additional services through NYSERDA's low- to moderate-income programs. Energy audits are provided by contractors participating in NYSERDA's Assisted Home Performance with ENERGY STAR and EmPower NY programs. These two programs will be merging under the name EmPower+ in July 2023 and will continue to offer free energy audits for eligible customers.7

In addition, NYSERDA provides subsidized audits for small businesses and not-for-profit organizations, and affordable multifamily buildings through NYSERDA's Flexible Technical Assistance (FlexTech) program. Financing may also be available to a customer that receives an assessment from a utility or other source if the assessment meets NYSERDA's standards.

### 2.1 Residential Sector

### 2.1.1 Target Audience

The primary target audience for GJGNY residential audits are owners of one- to four-family residential buildings. Building owners whose incomes are equal to or less than 80% of the State or area median income, considered LMI households, are of particular interest in GJGNY and may be eligible for a discount of up to 50% of the cost of the eligible work, up to \$5,000, or up to \$10,000,8 for buildings with two to four units through the Assisted Home Performance program (AHP). Beginning in July 2023, the AHP program becomes the moderate-income component of EmPower+, with no change to the incentives applied for eligible audits or work.

### 2.1.2 Implementation Approach

NYSERDA's programs prioritize building science and support a comprehensive approach for identifying energy efficiency improvements. Programs are designed to reduce the energy use in existing one- to four-family homes and recommend opportunities for electrification measures, while also addressing indoor air quality and other energy-related health and safety issues. Energy efficiency improvements through NYSERDA's programs include building shell measures, high-efficiency heating and cooling measures, and ENERGY STAR appliances and lighting.

The programs are delivered through a statewide network of contracting firms who provide energy assessment and install energy-efficient improvements. The energy assessment includes taking an inventory of the current home energy systems and energy-related health and safety conditions and developing a work scope and a cost and energy-savings estimate for proposed improvements. The energy assessment report is provided to the homeowner and allows the contractor to recommend and discuss options for improvements that maximize energy savings and meet the household budget considerations. In addition to the energy savings offered, the program addresses residential health and safety issues pertaining to indoor air pollutants, focusing on carbon monoxide and other pollutants associated with combustion appliances, ventilation, and moisture control.

The contractor tests the house when work is complete to ensure a safe and healthy environment after installation of energy efficiency measures. Participating households typically reduce their total energy use by 15–20% after work on the home is complete. Quality assurance inspections are performed on an average of 10–15% of projects to ensure contractor work meets program and industry standards.

The Residential Energy Assessment program is available to customers who are not income qualified for NYSERDA's Assisted Home Performance with ENERGY STAR or EmPower New York Programs and offers a streamlined approach, reducing administrative burden on contractors and expediting the energy audit and sales process. Auditors are qualified to participate using a variety of industry credentials. In addition, the audit process is customizable to fit the contractor's and customer's needs, while ensuring that the criteria set under GJGNY is met. NYSERDA continues to work closely with contractors, solution providers, and utilities to test remote audit strategies via a series of demonstration projects. Successful implementation of remote and virtual energy audit strategies will enable further streamlining of the process, reduce costs, and create broader access to energy audits for all New York State homeowners.

### 2.1.3 Energy Assessment Fees

In January 2020, NYSERDA made assessments free to all residential customers. These services are offered through a variety of NYSERDA residential programs. In addition, NYSERDA offers Residential GJGNY Financing for customers that receive a residential energy audit through a NYSERDA program. With the transition to a no-cost audit model for all residential customers, NYSERDA maintained a higher reimbursement rate for households with annual income at or below 80% of area median income who went forward with making energy efficiency upgrades through the Assisted Home Performance program to help offset the costs associated with the diagnostic work necessary to develop the energy efficiency work scope. Table 5 provides the audit reimbursement rates, based on customer income thresholds.

Table 5. Residential Assessment Fee as of June 2023

Household Income	Single unit		Two–four	
moonic	Cost to Customer	Program Payment to Contractor	Cost to Customer	Program Payment to Contractor
≤80% Area Median Income- (AMI) EmPower+	\$0	\$250	\$0	\$250/unit
>80% AMI Residential- Energy Audit Program	\$0	\$150	\$0	\$ 150/unit

As of July 10, 2023 the Residential Energy Audit program increased the contractor payment from \$150 to \$200.

### 2.1.4 Residential Energy Audits

NYSERDA found that the conversion rate from audit to project completion through a NYSERDA program is approximately 33% since program inception. A 2012 NYSERDA evaluation indicated aspects of the recommended work proceeded outside a NYSERDA program, either with the benefit of utility rebates or by the homeowner on their own. Among individuals surveyed in the evaluation who had an audit application approved, or audit completed, but did not have work performed through a NYSERDA incentive program, nearly 38% of respondents reported they installed program eligible energy-efficient measures outside of the program. There is a study currently underway to evaluate measure adoption rates following an energy audit. Results from this study are expected by the end of 2023.

### 2.1.5 Implementation and Support Contracts

External contracts related to the implementation of the GJGNY Program in the residential sector during the reporting period are detailed in Table 6.

Table 6. Implementation and Support Contracts—Residential

Identification Number	Contractor	Description
106225	Kelliher Samets Volk	Marketing Support
107771	CLEAResult	Shared Services Provider
116844	CLEAResult	Implementation/Technical Services
121807	Uplight	EmPower/Assisted Home Performance Software
186724	DirectApps, Inc.	AHP/EmPower Program Management Software

In addition, NYSERDA has a Memorandum of Understanding with LIPA, through which PSEG Long Island, LIPA's system operator, provides GJGNY free audits and services to their customers.

# 2.2 Multifamily Sector

NYSERDA offers a portfolio of programs and incentives for owners, facility managers, developers, and condo/co-op boards of multifamily buildings with five or more units in the State. NYSERDA's programs facilitate assessments, funding, and implementation of energy efficiency upgrades that improve building performance and save money. Implementation of the GJGNY Multifamily Buildings initiative began in the third quarter of 2010. The GJGNY audit funds were fully expended in 2018. NYSERDA continues to support audits and other forms of technical assistance for the multifamily sector through its offerings under the Clean Energy Fund. These include FlexTech and the Low Carbon Capital Planning Support. NYSERDA also provides technical assistance to affordable housing community through direct partnerships with New York City Housing Preservation and Development and NYS Homes and Community Renewal.

### 2.2.6 Target Audience

The needs of the multifamily residential sector are addressed by working with State and local housing agencies, developers, building owners, and their representatives to improve the energy efficiency, health, safety, and security of affordable multifamily buildings. The programs identify and target those potential participants who are committed to the implementation of energy-related improvements. As part of GJGNY marketing and outreach efforts, provisions have been made to encourage referrals through community-based outreach.

### 2.2.7 Coordination with Other Program Administrators

In April 2022, NYSERDA and New York State utilities filed a updated joint implementation plan for the statewide portfolio of programs and offerings for low- to moderate-income customers and communities in New

York State. <sup>10</sup> NYSERDA worked closely with utility partners to support the design and delivery of the utilities' Affordable Multifamily Energy Efficiency Program, which provides incentives for single measure or comprehensive energy efficiency projects in the affordable housing sector and took the place of NYSERDA's Multifamily Performance Program in the market. AMEEP launched in November 2021. In February 2022, after a planned overlap of program availability to give the market time to adjust to new offering, NYSERDA's Multifamily Performance Program was closed to new applications. NYSERDA continues to manage a sizable portfolio of MPP projects to completion.

In addition, NYSERDA continues to coordinate closely with NYS Homes and Community Renewal and the federally funded Weatherization Assistance Program, NYC Housing Preservation and Development, U.S. Housing and Urban Development, and others to leverage additional funding, including federal funding, to serve more LMI customers, streamline access to clean energy upgrades, and meet customers' needs.

### 2.3 Small Commercial and Not-for-Profit Sector

NYSERDA's Small Commercial and Not-for-Profit Energy Efficiency Program provides access to audits and financing to help small businesses and not-for-profit organizations improve their efficiency and reduce energy costs.

### 2.3.1 Target Audience

The target audiences for the program are small businesses and not-for-profit organizations within State boundaries. Consistent with the GJGNY Act, "small business" has the same meaning as that of "Section 131" of the New York State Economic Development Law, which states "one which is resident in this State, independently owned and operated, not dominant in its field and employs one hundred or less persons; not-for-profit means a corporation defined in subdivision five of paragraph (a) of Section 102 of the New York State not-for-profit corporation law."

#### 2.3.2 Implementation Approach

Loans are provided for qualified energy efficiency services based on recommendations contained in Qualified Energy Assessment or other audit meeting NYSERDA's standards.<sup>11</sup>

Applicants may be eligible to receive a subsidized energy audit via NYSERDA's FlexTech program.<sup>12</sup> Additionally, NYSERDA is reviewing ways to provide recommended measure lists for specific building types

that will include cost and payback information enabling customers to make informed decisions about common clean energy upgrades.

# 2.3.3 Implementation and Support Contracts

Consultants competitively selected to provide services through the FlexTech Program are located on NYSERDA's web site. 13

# 3 Financing

This section provides information related to various financing activities that enable owners of one-to four-family residential buildings, multifamily buildings, and buildings occupied by small businesses and not-for-profit organizations to invest in energy efficiency improvements.

# 3.1 Revolving Loan Fund

NYSERDA established a Revolving Loan Fund to support energy efficiency financing for owners of one- to four-family residential buildings, multifamily buildings, and buildings occupied by small businesses or not-for-profit organizations. The GJGNY Act requires the initial balance of the residential account to be at least 50% of the total balance. Current allocation and funding status of the loan fund across sectors is represented in Table 7.

Table 7. Revolving Loan Fund Status by Sector as of June 30, 2023

Program Area	Funding Allocation	Loans Issued and Implementation Expenses	Loan Repayments and Bond Proceeds	Committed	Balance*
One- to Four-Family Residential Buildings	\$200,745,179	\$496,167,585	(\$328,597,358)	\$2,752,958	\$30,421,994
Multifamily Performance	\$557,738	\$4,011,422	(\$3,862,983)	\$0	\$409,299
Small Commercial Energy Efficiency	\$1,977,386	\$3,213,643	(\$2,068,181)	\$14,250	\$817,674
Companion Loans	\$4,000,000	\$1,481,793	(\$112,961)	\$0	\$2,631,168
TOTAL	\$207,280,303	\$504,874,443	(\$334,641,483)	\$2,767,208	\$34,280,135

<sup>\*</sup> Balance is calculated as "Funding Allocation" less all other categories.

Pursuant to the GJGNY Act, loans were initially limited to \$13,000 per applicant for one- to four-family residential structures and \$26,000 per applicant for small business and not-for-profit structures. The Power NY Act of 2011 allows loans up to \$25,000 for residential structures and up to \$50,000 for small business and not-for-profit structures, provided that the project payback is 15 years or less. NYSERDA established programmatic limits for multifamily structures, not to exceed \$5,000 per unit and \$500,000 per building.

To pursue financing through the Revolving Loan Fund, a customer must have a qualified energy audit that identifies energy services to be undertaken. Subject to the loan caps, the amount eligible for financing will be the total project cost minus any NYSERDA, utility, or other available incentives, grants, or rebates. The total cost of the project may include the (1) removal of equipment or systems and (2) purchase and installation of new systems or equipment and any required ancillary equipment and related services, including necessary health and safety improvements.

# 3.2 Residential Financing

GJGNY offers three types of loans for one- to four-family residential energy improvements. An unsecured consumer loan financing product was launched on November 15, 2010. This loan, referred to as the Smart Energy Loan, requires the consumer to make monthly loan payments directly to NYSERDA's loan servicer, Concord Servicing Corporation (Concord). On January 30, 2012, NYSERDA launched OBR Loans, as authorized by the Power NY Act of 2011. The OBR Loan allows consumers to repay through an installment charge on a bill from one of the involved electric or gas utilities (Central Hudson, Con Edison, Long Island Power Authority, National Grid—Upstate, New York State Electric and Gas Corporation, Rochester Gas and Electric Corporation, or Orange and Rockland Utilities). The utilities then remit repayments to Concord, who coordinates data communications with each utility. The third type of loan is the Residential Renewable Energy Tax Credit Bridge Loan, which was launched in January 2021. The Bridge Loan is used to finance tax credits for applicable projects and has a term of two years. A balloon payment of principal and interest is due from the customer at maturity. The Bridge Loan is a Smart Energy Loan and must be paid by check or automatic withdrawal (ACH).

The residential loans are originated statewide through Slipstream, a not-for-profit energy efficiency lending organization competitively selected by NYSERDA to provide residential financing services. Slipstream reviews applications and originates loans on behalf of NYSERDA pursuant to underwriting criteria established by NYSERDA. Slipstream closes on the loan, disburses proceeds to the contractor from a cash advance pool provided by NYSERDA to Slipstream, and then submits the closed loan to Concord. NYSERDA then replenishes the cash advance pool for the loan disbursement on a weekly basis. Concord is responsible for all aspects of servicing the loan portfolio, including borrower billing, collections, and monitoring the origination processes on a sample basis to ensure conformance to standards.

To qualify for GJGNY financing, a project must meet cost-effectiveness requirements. For Smart Energy Loans, estimated energy savings over the anticipated life of the improvements must be at least 80% of the total loan payments. However, OBR loans must meet the bill neutrality rules established pursuant to the GJGNY Act. A Web based ProForma tool has been developed to standardize the process of verifying cost-effectiveness of the projects seeking financing.

Projects seeking financing must also be based on recommendations contained in an energy audit. As described in Section 2.1 Residential Sector, an energy audit can be provided through NYSERDA's residential energy efficiency programs. The NY-Sun program requires an analysis of the site to ensure proper sizing and installation of the PV system, but also requires a clipboard energy efficiency audit to make consumers aware of opportunities to reduce their energy consumption and demand. Likewise, a site assessment (audit) is required for other renewable energy systems to be financed through a GJGNY loan. Though not required, households seeking to install a renewable energy system are encouraged to have a home energy assessment done, as undertaking energy efficiency improvements prior to installing a renewable energy system may result in the installation of a smaller, lower cost renewable energy system. The reduction in energy bills associated with the energy efficiency project may offset some costs of the renewable energy system. Assuming the project meets the cost-effectiveness, requirements and can be installed within the loan cap amount, loans may be made available for a combination of energy efficiency and renewable energy work.

### 3.2.1 Loan Eligibility Requirements

### 3.2.1.1 Energy Efficiency

To be eligible for financing, resident energy efficiency projects must meet cost-effectiveness requirements as previously described. However, within certain defined parameters, many energy efficiency measures are prequalified for Smart Energy Loans, meaning they have been found to generally meet the cost-effectiveness test and require no additional screening for the Smart Energy Loan. Loans for systems that do not meet the parameters for prequalification can be screened for cost-effectiveness on an individual basis. In addition, up to 50% of the project cost, related to associated health and safety measures and qualified accessories, can be financed as long as the loan meets the cost-effectiveness criteria.

Provided the work performed to participate in a utility rebate program meets NYSERDA's residential program requirements and is completed by a participating contractor, the GJGNY loan may be used in coordination with the utility rebate, just as the GJGNY loan may be used in coordination with NYSERDA incentives.

### 3.2.1.2 Solar PV and Other Net Metered Technologies

The amendment to the GJGNY Act of 2009, dated October 22, 2013, made the installation of energy technologies eligible for net energy metering pursuant to Section 66-j or 66-l of the Public Service Law eligible for GJGNY financing. The only such technology likely to be installed at a residence is solar electric.

To be eligible for a GJGNY loan, Solar PV systems must be installed by a participating contractor in good standing with the NY-Sun program. The contractor must submit the project package to the NY-Sun program for approval, even if there is no NY-Sun incentive available for the project. At a minimum, the project package must include a project application form signed by the customer with a certification statement that the clipboard energy efficiency audit has been performed; site plan; site photos; one- or three-line drawing; shading report and estimate of annual output; and cost-effectiveness pro forma.

Consumers purchasing solar electric systems may use the loan in addition to receiving federal and State tax incentives and incentives offered through the NY-Sun program, <sup>14</sup> where available. <sup>15</sup> The loan may also be combined with NYSERDA's Affordable Solar incentive, which targets households with a total income of up to 80% of the State or county median income. <sup>16</sup>

### 3.2.1.3 Wood Heating Systems

Renewable Heat NY provided incentives toward the installed cost of high-efficiency, low-emission wood heating systems until August 2021, when the program expended available funding. In the residential sector, the program supported efficient wood pellet stoves, wood pellet boilers with thermal storage, and advanced cordwood boilers with thermal storage. To be eligible for a GJGNY loan, the system had to be installed by a participating contractor in good standing with NYSERDA's programs.

Consumers purchasing eligible residential wood heating systems could use the loan in addition to having had received incentives offered through the Renewable Heat NY program, <sup>17</sup> where available. The loan could also be combined with NYSERDA's income-eligible pellet stove, wood pellet boiler, and cordwood boiler incentives, which were available for households with a total income up to 80% of the State or county median income. Currently, customers that are eligible for Assisted Home Performance and EmPower may receive an incentive for qualified pellet stoves.

### 3.2.1.4 **Heat Pumps**

NYSERDA provides financing for residential ground source heat pumps and air source heat pumps on a standalone basis. Within certain defined parameters, these heat pumps are prequalified for Smart Energy Loans, meaning they have been found to meet the cost-effectiveness test. Loans for systems that do not meet the parameters for pre-qualification can be screened for cost-effectiveness on an individual basis. To be eligible for a GJGNY loan, the system must be installed by a participating contractor in good standing in the NYS Clean Heat Statewide Incentive Program ("NYS Clean Heat"), administered by the New York State Electric Utilities. The participating contractor is responsible for submitting necessary supporting documentation to the loan originator for review and approval. The loan may be used in addition to receiving applicable tax incentives and/or incentives offered through the NYS Clean Heat Program. <sup>18</sup>

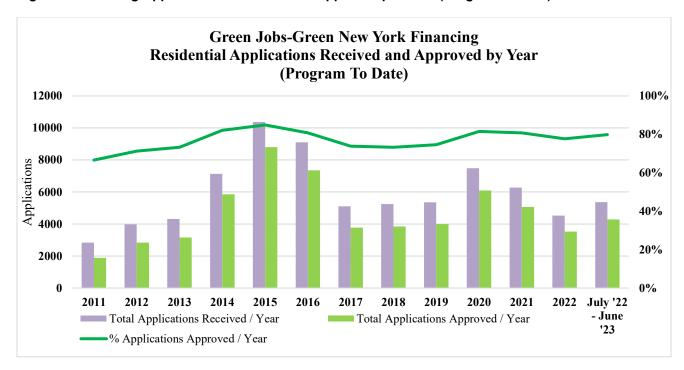
#### 3.2.2 Residential Loan Fund Performance

From October 2010 through June 2023, 22,374 energy efficiency loans closed valued at more than \$204.1 million. Approximately 34.6% of Assisted HPwES projects completed in the 12 months ending on June 30, 2023, were financed through a GJGNY loan. From February 2014 through June 2023, 13,182 solar electric loans closed totaling more than \$227.4 million. Approximately 7% of residential solar electric projects completed in the 12 months ending on June 30, 2023, were financed through a GJGNY loan. In addition 93 loans closed for solar thermal and wood heating systems since March 2015. From August 2018, 1,668 ground source and air source heat pump projects totaling over \$28.8 million have been originated and have accounted for 25% of all GJGNY loans originated from July 1, 2022, to June 30, 2023.

The Smart Energy Loan consistently represents most loans closed monthly; over the last 12 months Smart Energy Loans represented more than 70% of loans closed.

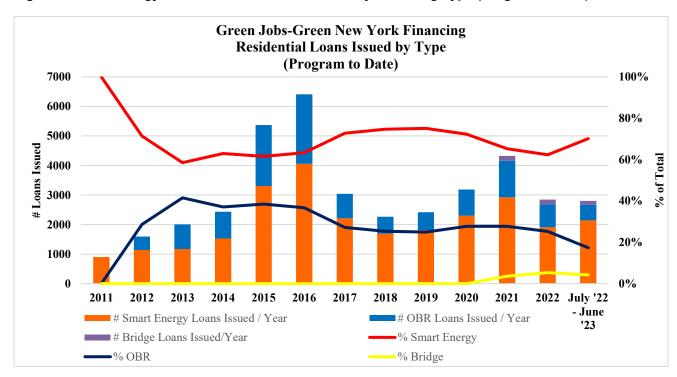
Figures 1 and 2 illustrate financing applications submitted and Smart Energy and OBR and loans issued since the launch of the program.

Figure 1. Financing Applications Received and Approved per Year (Program to Date)



NOTE: Columns on the far right represent the current reporting period and partially overlap with data from the previous calendar year.

Figure 2. Smart Energy Loans and OBR Loans Issued by Financing Type (Program to Date)



NOTE: Columns on the far right represent the current reporting period and partially overlap with data from the previous calendar year.

Table 8 summarizes loan underwriting standards used for both the Smart Energy and OBR Loans. NYSERDA modified loan underwriting standards eight times since the launch of the program in an effort to address loan application denials and responsibly improve the penetration of financing to consumers who would not qualify using traditional underwriting standards.

Tier 1 loans use standard underwriting criteria relying primarily on FICO scores and debt-to-income ratio. Tier 2 expands the number of people who can qualify by substituting mortgage payment history for the FICO score as a primary qualifier. In 2014, changes were made to allow considerably higher debt-to-income (DTI) for applicants with might have lower FICO scores. The change was adopted assuming there would be material savings from the measures implemented. In 2021, analysis of the GJGNY Loan portfolio determined that the criteria for the DTI requirements for applicants with lower FICO scores was too broad and could result in higher cumulative net losses to the GJGNY Loan Fund, a reduction in liquidity, and an increase in more borrowers being subjected to default collection efforts including judgement collections by the NYS Attorney General's Office. On July 1, 2021, the underwriting criteria was updated to tighten requirements and to align with practices in the industry.

Table 8. GJGNY Residential Loan Underwriting Standards as of June 30, 2023

LOAN UNDERWRITING STANDARDS						
Standard	Tier 1 Loans	Tier 2 Loans				
Minimum FICO	640	540				
Mortgage Payment History	None	As reported on the credit report, current on all mortgage payments for the past 12 months. No mortgage payments more than 60 days late during the past 24 months.				
Max Debt-to- Income Ratio	50% for FICO 640-719 No limit for FICO 720+	40% if FICO 540-599  45% if FICO 600-639  50% if FICO 640-679  60% if FICO 680-719  No limit if FICO 720+				
Bankruptcy	No bankruptcy, foreclosure, or repossession within last seven years	No bankruptcy, foreclosure, or repossession within last two years				



No combined outstanding collections, judgments, charge-offs, or tax liens > \$2,500

**Green Jobs-Green New York Financing** Residential Loans Issued by Tier (Program to Date) 7000 100% 6000 80% # Loans Issued 5000 60% 4000 3000 40% 2000 20% 1000 0% 2011 2017 July 2013 2014 2015 2016 2019 2020 2021 2022 '22 -# Tier 1 Loans Issued / Year # Tier 2 Loans Issued / Year June % Tier 1 % Tier 2 '23

Figure 3. GJGNY Loans Issued by Tier (Program to Date)

NOTE: Columns on the far right represent the current reporting period and partially overlap with data from the previous calendar year.

### 3.2.3 Bond Financing

As previously noted, the program has issued eight program structured bond issues to capitalize the GJGNY residential loan fund. In June 2021, NYSERDA offered the initial sale of a participation interest of the principal balance of eligible GJGNY Program residential consumer loans to community banks or credit unions through a syndication platform offered by a third-party provider, LoanStreet, for the sale of participation interest in GJGNY residential loans. The loan participations can sell up to 90% participation interest in the loan pools, with NYSERDA and the purchasers sharing pro-rata/pari-passu in all loan repayments, prepayments, and losses. NYSERDA sold a total of 76.3% participation interests in the offered loans and received \$42.2 million in proceeds.

Performance information about the GJGNY loan portfolio is reported semi-annually through the Municipal Securities Rulemaking Board (MSRB) Electronic Municipal Market Access (EMMA) system, which provides information to municipal bond investors and to the public free of charge. Traditional asset-backed security bond issuers provide portfolio performance information to bond investors, but do not generally report the information to the public, or it requires users to have some kind of paid service to obtain access to this information.

#### 3.2.4 Residential Loan Fund Subsidization

NYSERDA has been successful in using bonds and participation sales to support the residential revolving loan fund; however, because of the difference between interest rates offered on GJGNY loans and the interest rate paid on bonds, excess revenues to cover expected loan losses are needed. The program requires additional RGGI fund allocations to support the loan originations not funded through bond proceeds (which are recovered through excess pledged loan repayments collected after the bonds mature) or participation sales. NYSERDA has historically made changes to program loan interest rates in order to manage the annual amount of RGGI funds required and available to support the program. Interest rates are now based on the household income and loan type. The interest rates are shown in Table 9.

Table 9. GJGNY Residential Loan Fund Interest Rates

	Loan Type			
Income as Percentage of Area Median Income	On-Bill Recovery	Smart Energy and Bridge (Auto Pay)	Smart Energy and Bridge (Direct Bill/ Pay by Mail)	
Less than or equal to 120%	3.49%	3.49%	3.99%	
Greater than 120%	6.99%	6.99%	7.49%	

On January 1, 2020, NYSERDA launched geographic eligibility for lower interest rates to streamline and simplify the loan application process. Using the Housing and Urban Development (HUD) Income Block Data, NYSERDA identified Census Block Groups where census data reports that 50% or more of the population of the Census Block Group have a household income less than or equal to 120% (designated areas). If an applicant's address is located within a designated area, the applicant is deemed eligible for the 3.49%/3.99% interest rate and does not have to provide documentation of household income. If the applicant's address is outside of a designated area, the applicant will have the opportunity to apply for the lower rate by documenting household income as less than or equal to 120% of the AMI.

While many contractors and installers have established relationships with third-party lenders and offer their products to customers, these third-party funding sources often increase project costs because of dealer fees or have very high interest rates. Lower-income households and those without access to affordable credit options continue to take advantage of the GJGNY loans. As a result, it is anticipated that with the addition of RGGI or other funds, the residential loan fund can be sustained.

### 3.2.5 Residential Loan Fund Advance Payment Program

The target population for the GJGNY Loan Fund is lower-income households and those without access to reasonable credit options, but the Loan Fund is underutilized by this target population. Many residential energy efficiency and renewable energy contractors in NYSERDA's programs offer third-party financing products (e.g., Enerbank, GreenSky), sometimes referred to as home improvement loans, that include a dealer fee the contractor pays to the financing company. These fees vary based on the amount and term of financing and the interest rate the contractor proposes to offer the consumer. However, these dealer fees are not included in the consumer's financing document in Truth in Lending disclosures as a financing charge (and shown as part of their APR).

One reason contractors are using these third-party funding sources is that the sources offer advance payments for cashflow purposes, unlike the GJGNY Loan Fund which pays the contractor when construction is complete. This is beneficial to the contractor but detrimental to the customer who ends up paying higher monthly payments because of the dealer fees. To encourage contractors to use the GJGNY Loan Fund for LMI customers, on January 1, 2020, NYSERDA launched the Contractor Advance Payment Program. This program is available to contractors that are in good standing in their NYSERDA or utility program(s) for projects where customers qualify for the 3.49%/3.99% interest rate. Contractors that participate in this program receive 50% of the customer's loan when the customer signs the loan documents and the remaining 50% at construction completion.

# 3.3 Multifamily Building Financing

GJGNY Multifamily Financing is available to multifamily building owners with an approved assessment through a Participation Loan. Building owners may work with a commercial lender of their choice; NYSERDA contracts directly with the lender. NYSERDA provides 50% of the loan principal to support the improvements contained in the preapproval document using the Wall Street Journal Prime Rate of Interest + 200 basis points, fixed at closing, not to exceed \$50,000. The lender provides the remaining principal of the loan at market rate, collects all loan payments, and remits to NYSERDA its share of the loan. The participating lender is responsible for loan underwriting pursuant to its standards, and NYSERDA and the lender share in a pro-rata basis on any loan defaults.

Eligible multifamily building owners are also allowed to finance the installation of the purchase of solar electric systems, as approved under NYSERDA's NY-Sun Incentive Program; and air source heat pumps and ground source heat pumps, as approved under the NYS Clean Heat Program through lenders participating in the Participation Loan product.

## 3.4 Small Commercial and Not-for-Profit Financing

GJGNY offers two types of loans for energy efficiency improvements in small business and not-for-profit structures: A Participation Loan and an OBR Loan. Eligible small business and not-for-profit customers are allowed to finance the installation of energy efficiency upgrades, such as the purchase of (1) insulation, variable speed motors, lighting upgrades, boilers, and furnaces, among other measures; (2) solar electric systems under 200 kilowatts (kW), as approved under NYSERDA's NY-Sun Incentive Program; and (3) air source heat pumps and ground source heat pumps as approved under the NYS Clean Heat Program.

### 3.4.1 Participation Loans

Through Participation Loans, NYSERDA provides 50% of the loan principal, up to \$50,000, at an interest rate based on the Wall Street Journal Prime Rate of Interest + 200 basis points, fixed at closing, for up to 10 years. The lender provides the remaining loan principal at market rate. Participating lenders collect loan payments from the borrower and remit to NYSERDA its share of the loan. NYSERDA will use these funds to continue further lending activities. The Participation Loan Program is currently open to banks, credit unions, local development corporations, community development financial institutions, and unregulated not-for-profit investment funds and lenders. As of June 30, 2023, 38 Participation Loans have been closed with a total value of \$5,009,548, of which NYSERDA's loan value is \$1,237,883. These include 32 energy efficiency loans totaling \$4,760,405 and six solar electric loans totaling \$249,143.

### 3.4.2 On-Bill Recovery Loans

Under certain criteria, NYSERDA makes available to small businesses OBR loans. Through this loan product, NYSERDA offers eligible small business and not-for-profit customers up to \$50,000 at an interest rate of the Wall Street Journal Prime Rate of Interest + 200 basis points, fixed at closing, for a maximum 10 years to finance the cost of their energy efficiency or solar electric system projects. Customers repay their OBR Loan through an installment charge on their utility bill. The contract for the origination of small commercial OBR loans expired and NYSERDA is reviewing its options to best serve the market. As of June 30, 2023, 51 OBR Loans have been closed with a total loan value of \$1,680,989. This consisted of 37 energy efficiency loans totaling \$1,172,504, and 14 solar electric loans totaling \$508,485. There was one \$50,000 OBR loan that financed both energy efficiency improvements (\$20,068) and a solar electric system (\$29,932).

### 3.5 Distribution of Loans Issued

Figure 4 shows the distribution of GJGNY loans issued since program inception.

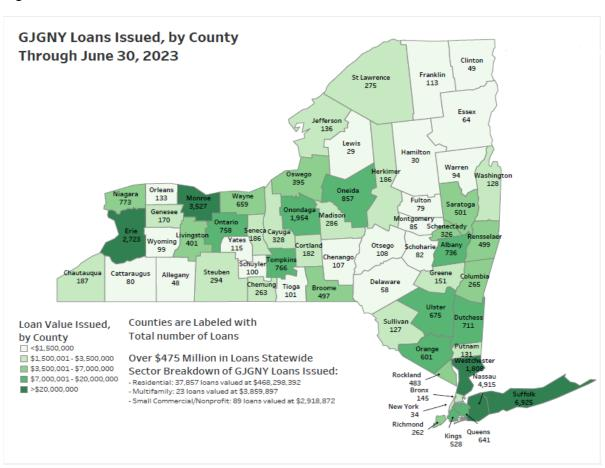


Figure 4. Distribution of GJGNY Loans<sup>19</sup>

# 3.6 Expenditures for Financing Implementation and Administration

NYSERDA continues to use competitively selected contractors to support the loan fund implementation, including loan origination, loan servicing, property title searches, and declaration/satisfaction filings. NYSERDA also continues to receive services from several other competitively selected organizations to assist with bond issuance, and to provide financial and legal advice. In addition, NYSERDA pays fees to utilities for the administration of the OBR program. Expenditures are detailed in Table 10.

Table 10. Expenditures for Financing Implementation and Administration

Purpose	Expenditures 7/1/22-6/30/23	Expenditures Program to date	
Origination	\$ 774,230	\$ 10,899,190	
Servicing	2,102,655	12,431,483	
Title Searches, Declaration and Satisfaction Filing (contractor services), Filing Fees (counties)	481,939	6,101,670	
Bond Issuance, Financial and Legal Advice and Support	57,355	5,118,661	
Fees to Utilities	130,920	2,736,404	
TOTAL	\$ 3,547,100	\$ 37,287,408	

# 4 Workforce Training and Development

The Workforce Training and Development (WFD) initiative was designed to build on existing NYSERDA and New York State Department of Labor (DOL) programs targeted at preparing individuals for energy efficiency and renewable energy careers in the State. Specifically, WFD efforts under GJGNY were designed to expand energy-specific content in NYS Registered Apprenticeship and third-party accredited building trades programs. The efforts are meant to increase access to technical training for skill enhancement and certification as well as to bridge the gap between training and employment through on-the-job training incentives for businesses seeking to hire and train new workers. Implementation of the GJGNY WFD initiative began in mid-2010; subsequent contracts supporting GJGNY workforce development initiatives have been funded through the CEF.

Throughout the course of the initiative, over 4,184 New Yorkers were trained in a range of energy efficiency and renewable energy courses.

NYSERDA issued the On-the-Job Training (OJT) for Energy Efficiency and Clean Technology Program Opportunity Notice, which includes approximately \$520,000 in GJGNY workforce training funds that will be made available to eligible NYS employers outside of the System Benefits Charge (SBC) service territory. This program supports wages for new hires on a first-come, first-served basis for eligible clean energy businesses. The program includes higher wage subsidies for employers that hire workers with additional barriers to employment. NYSERDA has supported twenty businesses through the OJT program with a total investment of approximately \$508,699 of GJGNY funds. To date, 72 people have been hired by these businesses under the OJT program.

Participants in NYSERDA's OJT for Energy Efficiency and Clean Energy Program sponsored with CEF and RGGI funding are listed by technology type and region in Table 11.

Table 11. On-the-Job Training Program Participants by Technology Type and Region

Technology Type	Capital Region	Central NY	Finger Lakes	Long Island	Mid- Hudson	Mohawk Valley	New York City	North Country	Southern Tier	Western NY	Total
High Efficiency HVAC	3	7	22	7	10	18	24		5	1	97
Energy Efficiency /Weatherization	15	88	107	30	77	51	56	7	61	81	573
Heat Pump	20	23	163	30	94	71	98	4	7	11	521
Lighting and Controls	8		2	1	3	23	15				52
Smart Grid	1		6		1		8		15		31
Energy Storage	9				22		7		56	1	95
Building Automation and Controls			1		5		11				17
Other			2		2		8	15	4	2	33
Solar Electric	3	2	6	4			27				42
EV Charging Stations	9						5	2			16
Total	68	120	309	72	214	163	259	28	148	96	1477

# 5 Community Engagement

GJGNY provided community-based outreach to deliver services in underserved communities, enabling one-to-one assistance with the process of participating in the program. GJGNY provided these outreach services in targeted communities delivered by constituency-based organizations (CBO), which located and encouraged residents, businesses, not-for-profits, multifamily building owners, and potential workforce candidates to participate in the program. Combined with statewide marketing, this approach increased the reach of the program in a more targeted manner. The Community Energy Engagement Program (CEEP) incorporated and built upon the success of previous engagement efforts, including the GJGNY Outreach Initiative. Historically, outreach and engagement were conducted as part of the CBO program funded by GJGNY. While the initial GJGNY funding allocated for outreach activities has been exhausted, NYSERDA continued locally based outreach and engagement efforts through CEEP with funding provided via the CEF and Regional Greenhouse Gas Initiative (RGGI).

Through CEEP, NYSERDA awarded approximately \$5.5 million to deploy Community Energy Advisors (CEA) to conduct engagement activities to NYS residents, small businesses, and multifamily building owners, with an emphasis on LMI households and communities. These Community Energy Advisors focus on improving energy affordability and increasing deployment of distributed energy resources for community members of all income levels. The CEEP program ended on June 30, 2022, and many of the services provided by the program will be taken over by the newly established Clean Energy Hubs program in the Clean Energy Fund.

# 6 Evaluation

Since the introduction of GJGNY, NYSERDA engaged its third-party evaluation contractors to develop and implement evaluation plans for GJGNY programs. Each evaluation activity is designed to assess the effectiveness, progress, and outcomes related to each of the GJGNY program initiatives.

This section describes evaluation activities planned and provides an update on evaluation activities related to GJGNY-funded initiatives from July 1, 2022, through June 30, 2023. A list of previously completed GJGNY evaluation activities and links to evaluation reports can be found in the 2022 Green Jobs - Green New York Annual Report posted on NYSERDA's web site. <sup>20</sup> Additionally, evaluation contractor reports are posted on NYSERDA's website for public use once completed. <sup>21</sup>

### 6.1 Evaluation Activities

Although there are no direct GJGNY-funded evaluation activities planned or underway for this reporting period, NYSERDA continues to support GJGNY-related activities. Summaries of related programs and evaluation activities are provided below. For more information on NYSERDA's GJGNY Evaluations, please consult the NYSERDA website.<sup>22</sup>

EmPower New York (EmP) and Assisted Home Performance (AHP) Impact and Process Evaluation (also referred to as the Single Family LMI Retrofit Programs Impact and Process Evaluation), is planned to begin in the second quarter of 2023. The evaluation will cover EmPower and Assisted Home Performance projects from April 1, 2022, to March 31, 2023. The evaluation will include a rigorous billing analysis with electric and natural gas utility and delivered fuel data, a survey of participants to understand energy use behaviors and their experience of the program, and a contractor survey to understand decision they make and their experience of the program.

Measure Adoption Rate and Attitudinal Survey for Residential Energy Audit and Rating Projects: An assessment of the measure adoption rate (MAR) for Home Energy Score or Pearl Certification ratings conducted between 2019 and 2021; and for GJGNY Market Rate Audits between 2020 and 2021 is currently underway. In addition to the MAR, this evaluation includes an energy savings stemming from measure adoption and attitudinal assessment of participants in the Residential initiative's residential energy audit and home energy rating programs. Results are anticipated in the fourth quarter of 2023.

# **6.2 Evaluation Contracts**

There were no external contracts related to the evaluation of the GJGNY program during the reporting period. Therefore, Table 13 is intentionally blank.

**Table 12. Evaluation Contracts** 

Identificat	ion Number	Contractor	Description
n/a		n/a	n/a

## **Endnotes**

- Visit the NYSERDA website to view Advisory Council meeting documentation.: nyserda.ny.gov/Researchers-and-Policymakers/Green-Jobs-Green-New-York/Advisory-Council/Meetings.
- Visit the Open NY website: ny.gov/programs/open-ny.
- Visit the NYSERDA website: nyserda.ny.gov/Partners-and-Investors/Partner-With-NYSERDA/Residential-Market-Advisory-Group.
- <sup>4</sup> CEF, one of Reforming the Energy Vision's (REV) three strategic pillars, is designed to deliver on New York State's commitment to reduce ratepayer collections, drive economic development, and accelerate the use of clean energy and energy innovation. It will reshape the State's energy efficiency, clean energy, and energy innovation programs. Visit nyserda.ny.gov/About/Clean-Energy-Fund for information regarding CEF initiatives and budgets.
- <sup>5</sup> CEF, one of Reforming the Energy Vision's (REV) three strategic pillars, is designed to deliver on New York State's commitment to reduce ratepayer collections, drive economic development, and accelerate the use of clean energy and energy innovation. It will reshape the State's energy efficiency, clean energy, and energy innovation programs. Visit nyserda.ny.gov/About/Clean-Energy-Fund for more information about the CEF.
- Residential audits were originally funded with an allocation of GJGNY funds. Effective March 1, 2016, audits in CEF territory have been funded with CEF funds. RGGI funds are used to fund audits in non-CEF territory. Beginning in January 2017, customers in PSEG Long Island electric utility service territory are served through PSEG Long Island's HPwES Program, funded in part by RGGI funds through a Memorandum of Understanding between NYSERDA and LIPA.
- Residential audits were originally funded with an allocation of GJGNY funds. Effective March 1, 2016, audits in CEF territory have been funded with CEF funds. RGGI funds are used to fund audits in non-CEF territory. Beginning in January 2017, customers in PSEG Long Island electric utility service territory are served through PSEG Long Island's HPwES Program, funded in part by RGGI funds through a Memorandum of Understanding between NYSERDA and LIPA.
- <sup>8</sup> These incentives are provided through the Clean Energy Fund (CEF) or Regional Greenhouse Gas Initiative (RGGI).
- NYSERDA. 2012. "Process Evaluation and Market Characterization and Assessment: Green Jobs Green New York Residential Program," https://www.nyserda.ny.gov/-/media/Project/Nyserda/Files/Publications/PPSER/Program-Evaluation/2012ContractorReports/2012-GJGNY-MCA-Report.pdf
- Visit the NYSERDA website to learn more about Statewide LMI Portfolio: https://www.nyserda.ny.gov/About/Newsroom/2020-Announcements/2020-07-27-Governor-Cuomo-Announces-Clean-Energy-Investments-to-Benefit-Over-350000-Low-to-moderate-Income-Households
- Visit the NYSERDA website to view NYSERDA's Standards for Small Commercial/Not-for-Profit Energy Assessments found in the NYSERDA Small Commercial/Not-for-Profit Energy Efficiency Program Energy Assessment and Request for Financing Package: https://www.nyserda.ny.gov/-/media/Project/Nyserda/Files/Programs/Home-Energy-Efficiency/residential-energy-audit-program-contractor-list.pdf
- Visit the NYSERDA website for information about NYSERDA's subsidized audits for Small Commercial/Not-For-Profits: nyserda.ny.gov/All-Programs/Programs/Small-Commercial-Energy-Assessments.
- Visit the NYSERDA website: nyserda.ny.gov/Contractors/Find-a-Contractor/FlexTech-Consultants.
- Incentives for NY-Sun are provided through the Renewable Portfolio Standard, Regional Greenhouse Gas Initiative and the Clean Energy Fund.
- Visit the NYSERDA website for details about Program Opportunity Notice 2112, NY-Sun Residential/Nonresidential Incentive Program: https://portal.nyserda.ny.gov/CORE Solicitation Detail Page?SolicitationId=a0rt0000000QnxFAAS
- <sup>16</sup> Visit the NYSERDA website for more information about NY-Sun: nyserda.ny.gov/All-Programs/Programs/NY-Sun.
- Incentives for Renewable Heat NY were funded through the Regional Greenhouse Gas Initiative and the Clean Energy Fund.
- Visit the SaveEnergy website: https://saveenergy.ny.gov/NYScleanheat/ for further information about the program.

- The GJGNY 2021 Annual report shows a decrease in the number of loans issued in "New York" county as compared to the number of loans reported in the GJGNY 2020 Annual report. This is due to the number of loans in "New York" county being reported incorrectly in the GJGNY 2020 Annual Report.
- <sup>20</sup> Visit the NYSERDA website: nyserda.ny.gov/About/Publications/GJGNY-Advisory-Council-Reports.
- Visit the NYSERDA website to view completed evaluation reports: https://www.nyserda.ny.gov/About/Publications/Evaluation-Reports/GJGNY-Evaluation-Reports
- Visit the NYSERDA website: https://www.nyserda.ny.gov/About/Publications/Program-Planning-Status-Reports/Evaluation-Plans

NYSERDA, a public benefit corporation, offers objective information and analysis, innovative programs, technical expertise, and support to help New Yorkers increase energy efficiency, save money, use renewable energy, and reduce reliance on fossil fuels. NYSERDA professionals work to protect the environment and create clean-energy jobs. NYSERDA has been developing partnerships to advance innovative energy solutions in New York State since 1975.

To learn more about NYSERDA's programs and funding opportunities, visit nyserda.ny.gov or follow us on Twitter, Facebook, YouTube, or Instagram.

New York State Energy Research and Development Authority

17 Columbia Circle Albany, NY 12203-6399 toll free: 866-NYSERDA local: 518-862-1090 fax: 518-862-1091

info@nyserda.ny.gov nyserda.ny.gov



State of New York

Kathy Hochul, Governor

New York State Energy Research and Development Authority

Richard L. Kauffman, Chair | Doreen M. Harris, President and CEO